



Issue No 30 Friday 21st Sept

027 491 3868 Clive Wilson (Tutor)

2018

Tomorrow

Saturday

22nd September

9.00-12noon

Free turning morning at the workshop.

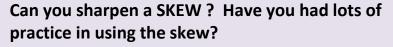
Open to all paid up members of current courses.

You are welcome to attend the workshop tomorrow for skills practice, to complete a project or make a flying start on your next project

DUTY OFFICER - DAVID ROSE

This week's useful video clip

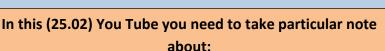
SEPTEMBER - THE MONTH of the SKEW TOOL



All sessions this month start with a 10 - 15-minute practice time using the skew tool.

By the end of this month we expect that everyone is better skilled in sharpening their own skew chisel.

OK this week we will look at more ideas about using the skew chisel. Go to Google: Type in "Wood Turning – Beginners Guide #9 – The Skew"



- "rubbing the bevel"
- the process for making a bead with the skew.

PRACTICE - PRACTICE - PRACTICE

Many of our turners have made an impressive start in managing skew skills. With further practice and regular skew use, continued improvement is assured.



THIS WEEK'S TOP TURNING



CHRIS made a large lidded pot using WINI wood.

Interest is added to this turning with the knob being surrounded by a bed of flecked green resin.

As is usual, Chris managed to achieve a brilliant lustre for the finish.

THIS WEEK'S COMPLETED PROJECTS



BRIAN had a shot at making his first "natural edge" bowl and made a great job of it too.

The wood is a bit of a mystery though - can anyone identify the wood?

JAMES continues to have fun surprising himself, and everyone else, with his projects.

Another top result of creative thinking and skillful bowl gouge work.






ROBBIE's Ring Box made from macrocarpa wood. A minimal amount of wood was lost in parting off the lid to maintain the grain line-up feature. A cunning plan there!

MINI-POT PROJECT

SUCCESS!

Robbie very carefully removed wood around the top and bottom pieces to ensure a firm 'friction'- fitting lid.





JAN was super pleased with her candle holder project.

Made with much care and patience.

A mix of Kauri and black maire woods.

PROJECT - Make a child's toy

There's now **79 days** until the deadline date of Dec 9th.


NEED an INSPIRATION? How about these ideas?





ABRA-CA-DABRA..... and there they were!

RICHARD produced a set of colourful magic wands for his grandchildren.



SPECIAL THANKS

Members of the Hamilton Wood Turners' Club wish to thank **Mrs Lynley Ramaekers** for her most generous donation of informative books. Our members often get their inspirations and useful ideas from the recorded writings of fellow turners. This collection is greatly appreciated and will be well used by all.